Our Financials

	Particulars	Schedule No	As at 31 March, 2023
Α	LIABILITIES		
1	Trust Corpus	1	16,105,35
2	Trust Earnings	2	33,262,16
3	Current Liabilities	3	75,75
	TOTAL		49,443,27
В	ASSETS		
1	Fixed Assets	4	30,011,64
2	Current Assets, Loans & Advances Cash and Bank Balances Other Loans and Advances	5 6	19,029,79 401,83
	TOTAL		49,443,27
	Significant Accounting Policies and Notes on Financial Statements	10	8 *
CA Vin Partner	red Accountants i: 324476E nay Kumar Patawari) Trustee rship No. 069541 069541BKDNZJ2255	te. RIBAL CARE TR	UST Trustee



Our Financials

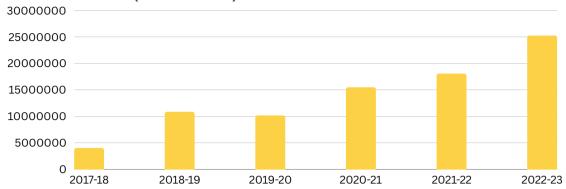
	Particulars	Note no.	For the Year ender 31st March, 2023
A	Income		
1	Voluntary Contributions	7	24,230,91
2	Other Income	8	1,023,69
	Total Income		25,254,612
В	Expenditure		
1	Project and Other Expenses	9	14,108,376
2	Depreciation	4	2,593,446
	Total Expenditure		16,701,821
	Surplus / (Deficit)		8,552,791
		date. DIA TRIBAL C	ARE TRUST
	Chartered Accountants FRN: 324476E		
	Partner	stee	Trustee
	(CA Vinay Kumar Patawari) Partner Membership No. 069541 UDIN:24069541BKDNZJ2255 Place: Kolkata Date: 28th December, 2023	stee	Trust



Our Financials

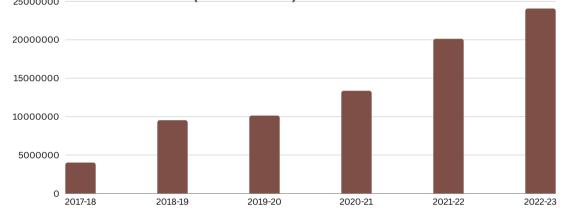
ź	Perticulars	3	Balance As On 01-04-2022	Additions during the year Before After		Adjustment Buring the Year	Total	Depreciation for the year	Balance As On 31.63.3023	Bernarks
-	Land		4,620,742	-	22,000		6,477,603		6,477,603	Purchase Claimed Application, depreciation not claimed as application of fund
2	2 Office Building	0.10	1,967,020	٠	•		1,967,020	196,702	1,770,318	٤
m	3 School Building	0.10	6,025,217	1,921,383	221,012		8,167,612	805,711	7,361,902	
4	4 Vocational Training Centre	0.10	682,890	٠	ě	-	682,890	68,289	614,601	
S	S Staff Quarters	0.10	913,525	1,249,695	2,039,650	•	4,202,870	318,305	3,884,566	8
9	6 Hostel	0.10	630,303	20,000			680,303	68,030	612,272	8 8
^	Community Centre	0.10	605,693		*		605,693	695'09	\$45,124	1 &
00	8 inverter	0.15	10,168	7.6	(8.0	10,168	1,525	8,643	3 &
6	9 Incence Stick Mfg. Machine	0.15	10,163	*	*	• 1	10,163	1,524	8,639	8 8
10	10 Sound System	0.10	18,117		٠	3.*	18,117	1,812	16,305	2 8
11	11 Geyser	0.15	10,637	*)	33,250		43,887	4,089	39,798	
12	12 Kitchen Chimney	0.15	14,060	٠			14,060	2,109	11,951	8 8
13	13 Computer	0.40	50,073	28,700	22,892	223	141,665	52,088	775,68	. 8
14	14 Fan	0.15	13,149	29,770	3,100	35	46,019	6,670	39,349	8
25	15 Vehicles	0.15	4,741,337	1,481,546	254,840	35	6,477,723	952,545	\$525,178	. 8
16	16 School Furniture	0.10	90,460	71,150	70,730	20	232,340	19,697	212,642	8 8
17	17 Office furniture	0.10	157,735	104	29,500	721	187,235	17,248	986'691	. 8
18	18 Printer	0.15	31,394	ě			31,394	4,709	26,685	8 8
19	19 Sewing Machine	0.15	19,507	8		*	19,507	2,926	16,581	8
20 AC	AC	0.15	*	37,889	٠	10	37,889	\$,683	32,206	3 8
21	21 CCTV	0.15		21,419	3	*	21,419	3,213	18,206	3 8
22	22 Capital Work in progress (Including advance for capital	20	1,956,979	1,734,780	2,056,009	3,218,254	2,529,514	585 11	2,529,514	PO PATAWAR
T	goods)		22,609,169	8,461,193	4,752,983	3,218,254	32,605,092	2,593,446	30,011,645	1

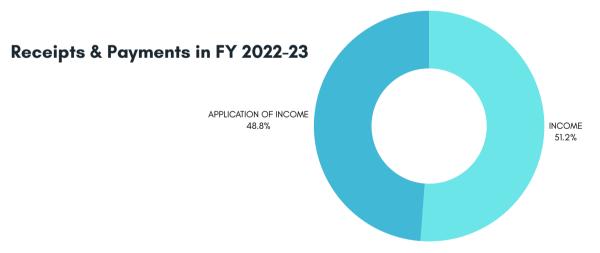
TRUST EARNINGS (YEAR WISE)



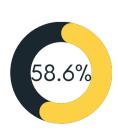
Trust earnings include donation, bank interest and school fees.

UTILISATION OF FUNDS (YEAR WISE)



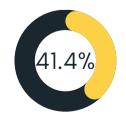


Capital expenditure & Revenue Expenditure in FY 2022-23



Revenue Expenditure

Expenditure towards the object of the trust



Capital Expenditure

Construction of school building, class room, hostel, staff quarter, computer, vehicle, school furnitures